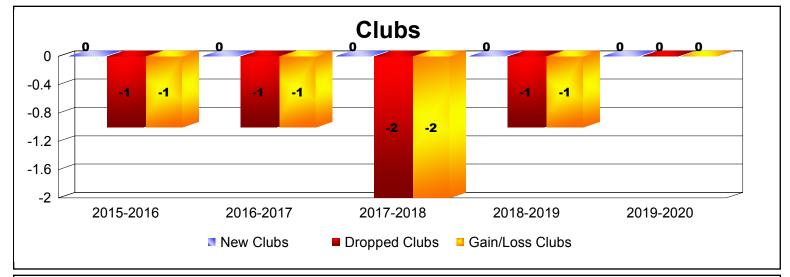
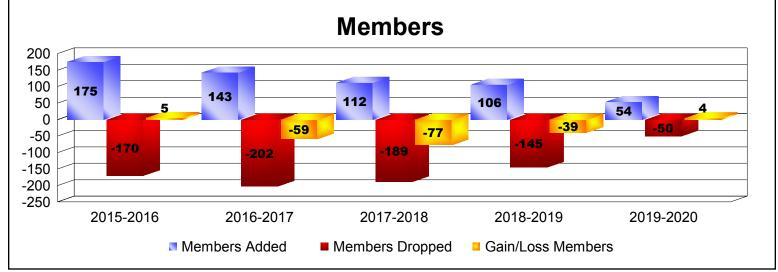
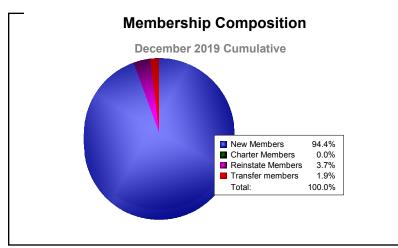
District 18 N

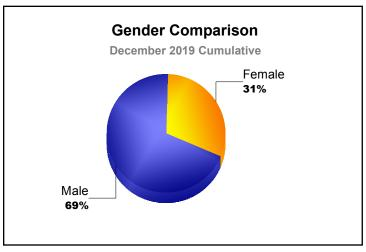
As of December 2019 Cumulative

Year	New Clubs	Dropped Clubs	Gain/ Loss Clubs	New Members	Charter Members	Reinstate Members	Transfer Members	Total Member Added	Total Members Dropped	Gain/ Loss Members
2015-2016	0	-1	-1	154	3	11	7	175	-170	5
2016-2017	0	-1	-1	126	2	9	6	143	-202	-59
2017-2018	0	-2	-2	93	1	15	3	112	-189	-77
2018-2019	0	-1	-1	91	2	4	9	106	-145	-39
2019-2020	0	0	0	51	0	2	1	54	-50	4
Average	0	-1	-1	103	2	8	5	118	-151	-33









MBR0065 Page 1 of 1 1/6/2020 4:34:19AM